

Providing global mineral processing solutions



# **GR Engineering Services Limited**

Investor Presentation 24 August 2022

# **FY22 Results Summary**



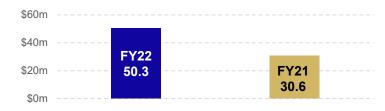
## **Earnings**



### **EBITDA**



PBT



## **Balance Sheet & Cash Flow**


### Cash



## **Net Operating Cash Flow**



## **Total Dividends (Fully Franked)**



## **FY22 Results**



- GR Engineering reported record FY22 revenue of \$651.7 million and EBITDA of \$55.8 million, continuing the strong momentum generated from the prior year.
- During FY22, GR Engineering has safely and successfully progressed the work on multiple projects across a broad mix of commodities.
- GR Engineering's subsidiaries Upstream PS and Mipac provided solid contributions to the consolidated results.
- The Group Total Reportable Injury Frequency Rate for FY22 was significantly lower than the industry average (i.e. 42% of the industry average).
- The business continues to successfully navigate through the impact of COVID-19, supply chain disruptions and the tightening labour market.
- GR Engineering's strong order book and anticipated continued strong cashflow generation leaves it well placed to continue to deliver returns to its shareholders.



## **Balance sheet**

GR ENGINEERING SERVICES ENGINEERING CONSULTANTS AND CONTRACTORS

- Strong balance sheet maintained at 30 June 2022.
- Cash: \$102.0 million (30 June 2021: \$69.0 million).
- Significant headroom on bank guarantee and bonding facilities.
- Total FY22 dividends of 19 cents per share (fully franked) (total FY21 dividends: 12 cents per share fully franked).



# **Mineral Processing**



• GR Engineering's design and construction order book of current work includes:

Company	Project	Туре	(\$'m)
Kimberley Mineral Sands JV	Thunderbird Mineral Sands Project	EPC	179.5
Northern Star Resources Ltd	Thunderbox 6 Mtpa Expansion Project	EPC	101.0
Abra Mining Pty Ltd	Abra Base Metals Project and Paste Plant	EPC	89.5
Golden Spur Resources Pty Ltd	Bellevue Gold Project	EPC	87.8
Aurenne Alt Resources Pty Ltd	Mt Ida Gold Project	EPC	73.0
RUC Cementation Mining Contractors Pty Ltd	Newmont Tanami Gold Mine	Rates	68.0
Pantoro Ltd	Norseman Gold Project	EPC	59.5
IGO Ltd	Cosmos Nickel Operations	EPC	48.0
Bluestone Mines Tasmania JV	Renison Tin Operations	EPC	31.7



# **Mineral Processing**



- GR Engineering's pipeline of near term work opportunities includes, but is not limited to, the following projects:
  - OZ Minerals Limited West Musgrave Project;
  - Kalgoorlie Consolidated Gold Mines one of two participants in the ECI process;
  - New Century Resources, Inc Silver King Project; and
  - EcoGraf (Australia) Limited WA Battery Graphite Manufacturing Facility.
- At 30 June 2022, GR Engineering was engaged on 28 studies across a broad range of commodities for projects in Australia, the Americas and abroad.
- One of GR Engineering's core values is its ongoing commitment to innovation and quality. GR Engineering continues to provide innovative solutions to its clients including, but not limited to:
  - Vertical Roller Mills;
  - Innovative designs in industries supporting the transition to clean energy such as the downstream battery graphite sector; and
  - Technology solutions involving process control systems.



# Oil, Gas, Energy & Water - Upstream PS

- GR Engineering's wholly owned subsidiary, Upstream PS, generates longer term operations and maintenance services revenue alongside project based design and construction work.
- During FY22, revenue contributions were primarily from:
  - Working with the Australian Government to maintain the Northern Endeavour FPSO (FPSO) in a non-producing state. Upstream PS continues to provide the Australian Government with operations, maintenance and project services in preparation for the disconnection and removal of the FPSO;
  - Wellsite and plant maintenance work for Santos in Surat and Cooper Basins;
  - Timor Sea operations and maintenance services, including through its Darwin base of operations. On 4 January 2022, Upstream PS was awarded a new three year contract with an option for a further two years to provide maintenance and operations support to the operator of the Blacktip Gas Field and associated production infrastructure (Eni);
  - Maintenance work on assets in the Perth Basin; and
  - Supporting onshore clients with respect to carbon sequestration services.





## **Process Controls Systems - Mipac**

- Mipac is a leading global provider of controls systems, operational technology and engineering services primarily in the mineral processing, energy and water industries.
- During FY22, Mipac celebrated its 25<sup>th</sup> year in operations whilst continuing to deliver solutions for key repeat clients such as First Quantum Minerals Limited, OZ Minerals Limited, Glencore Technology, Anglo American group, Ok Tedi Mining Limited and other large conglomerates.
- Mipac has a strong orderbook leading into the FY23 financial year.





# **Environmental Social Governance**



- At GR Engineering we:
  - Favour local suppliers and supply chain ethics that are supported by our standards;
  - Support engineering students with Curtin University scholarships;
  - Support our communities via programs including Ronald McDonald House, Starlight Children's Foundation and Epilepsy WA;







- Provide Indigenous employment and training during the project construction phase to ensure local talent during the operational phase;
- Promote and encourage diversity in our workforce and operations; and
- Maintain a proactive assessment towards potential environmental impacts.



## Outlook



- GR Engineering and its subsidiaries have a strong order book dominated by Australian projects and has been building its pipeline for both FY23 and FY24. GR Engineering intends to provide FY23 revenue guidance at its 2022 Annual General Meeting.
- GR Engineering's strong balance sheet means that it is well capitalised to deliver its pipeline of work.



### **Selected Clients GR ENGINEERING SERVICES** ENGINEERING CONSULTANTS AND CONTRACTORS **GR Engineering Upstream Production Solutions** Mipac Santos GLENCORE TECHNOLOGY NORTHERN STAR KIMBERLEY MINERAL SANDS BELLEVUE FIRST QUANTUM Australian Government THUNDERBIRD OPERATIONS PTY LTD igo 5-1 apa eni **NEW CENTURY** PANTORO RESOURCES Chevron BLUESTONE MINES TASMANIA JOINT VENTURE PTY LTD AngloAmerican **Eco**Graf

# **Corporate Profile**



### **Capital Structure**

Shares on issue	m	161.6
Share price (GNG.ASX) (24 Aug 2022)	\$	2.45
Market Capitalisation	\$m	395.8
Cash (30 Jun 2022)	\$m	102.0
Debt (30 Jun 2022) (excluding lease liabilities)	\$m	0
Enterprise Value	\$ <i>m</i>	293.8

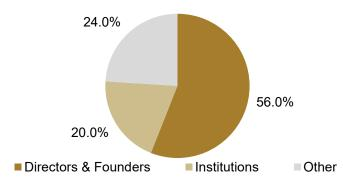
# 3.00 -----



### **Directors & Management**

Phillip Lockyer	Non-Executive Chairman
Geoff Jones	Managing Director
Tony Patrizi	Executive Director
Peter Hood	Non-Executive Director
Joe Totaro	Non-Executive Director
Omesh Motiwalla	Chief Financial Officer

### **Register Analysis**



## **Contact Details**



Geoff Jones

**Managing Director** 

+61 8 6272 6000

 $\bowtie$  geoff.jones@gres.com.au

**Omesh Motiwalla** 

CFO & Company Secretary

+61 8 6272 6000

⊠ omesh.motiwalla@gres.com.au

### GR Engineering

71 Daly Street Ascot WA 6104 ■ PO Box 258 Belmont WA 6984 ■ +61 8 6272 6000

### Upstream PS

Level 16, 350 Queen Street Melbourne VIC 3000 +61 8 6109 4000

### Mipac

Level 4, East Tower 410 Ann Street Brisbane QLD 4000 +61 7 3212 5600

### Hanlon Engineering

2502 N Huachuca Dr, Tucson Arizona USA 85745 2 +1 520 326 0062 Building 3, Level 3, Kings Row Office Park 42 McDougall Street Milton QLD 4064 +61 7 3838 8000

Level 10, 345 Queen Street Brisbane QLD 4000 2 +61 7 3239 5800

29 Dawson Street East Arm NT 0822 2340



## **Disclaimer**



#### RELIANCE ON THIRD PARTY INFORMATION

This presentation may contain information that has been derived from publicly available sources that have not been independently verified. No representation or warranty is made as to the accuracy, completeness or reliability of the information. No responsibility, warranty or liability is accepted by GR Engineering Services Limited (**Company**), its officers, employees, agents or contractors for any errors, misstatements in or omissions from this presentation.

### PRESENTATION IS A SUMMARY ONLY

This presentation is information in a summary form only and does not purport to be complete. It should be read in conjunction with the financial report for the year ended 30 June 2022. Any information or opinions expressed in this presentation are subject to change without notice and the Company is not under any obligation to update or keep current the information contained within this presentation.

### NOT INVESTMENT ADVICE

This presentation is not intended and should not be considered to be the giving of investment advice by the Company or any of its shareholders, Directors, officers, agents, employees or advisers. The information provided in this presentation has been prepared without taking into account the recipient's investment objectives, financial circumstances or particular needs. Each party to whom this presentation is made available must make its own independent assessment of the Company after making such investigations and taking such advice as may be deemed necessary.

### NO OFFER OF SECURITIES

Nothing in this presentation should be construed as either an offer to sell or a solicitation of an offer to buy or sell Company securities in any jurisdiction.

### FORWARD LOOKING STATEMENTS

This presentation may include forward-looking statements. Although the Company believes the expectations expressed in such forward-looking statements are based on reasonable assumptions, these statements are not guarantees or predictions of future performance, and involve both known and unknown risks, uncertainties and other factors, many of which are beyond the Company's control. As a result, actual results or developments may differ materially from those expressed in the statements contained in this presentation. Investors are cautioned that statements contained in this presentation are not guarantees or projections of future performance and actual results or developments may differ materially from those projected in forward-looking statements.

### NO LIABILITY

To the maximum extent permitted by law, neither the Company nor its related bodies corporate, Directors, employees or agents, nor any other person, accepts any liability, including without limitation any liability arising from fault or negligence, for any direct, indirect or consequential loss arising from the use of this presentation or its contents or otherwise arising in connection with it.

## DISCLOSURE OF NON- IFRS FINANCIAL INFORMATION

Throughout this presentation, there are occasions where financial information is presented not in accordance with accounting standards. There are a number of reasons why the Company has chosen to do this including to maintain a consistency of disclosure across reporting periods

### ROUNDING

Due to rounding, numbers presented throughout this document may not add up precisely to the totals provided.